
# USER GUIDE FOR TRAVEL AGENTS & PARTNERS

# **HOW TO BOOK VIA B-ON PRO**

## STEP 1

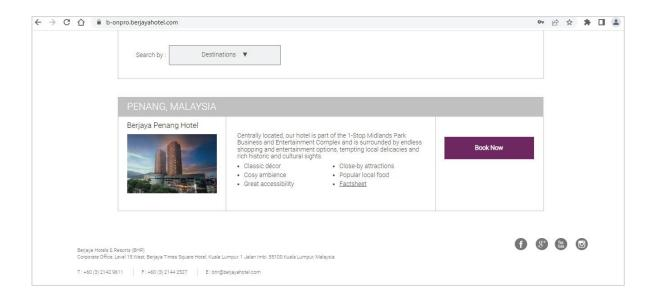
Log in with your username and password via

https://b-onpro.berjayahotel.com/authentication/login.html



STEP 2

Select hotel and click 'Book Now'.



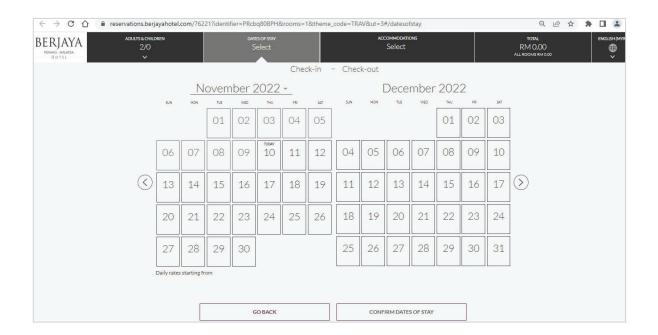


### STEP 3

Select number of guests and rooms required.

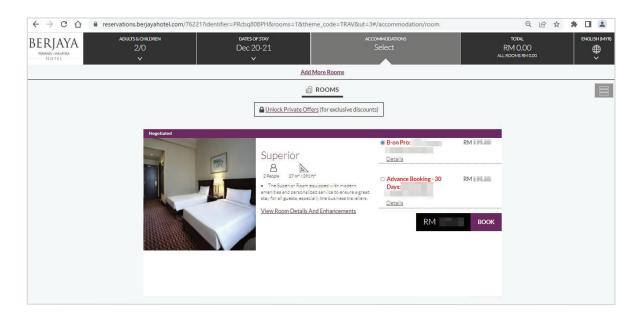
Then select your preferred dates of stay.

Click 'CONFIRM DATES OF STAY' to proceed.



STEP 4

Select your preferred room category and choose a contract rate. Click 'BOOK' to proceed.





### STEP 5

Check your reservation. Key in arrival time and additional comments (if any).

Then fill in your guest's name, city and country. As for email address and phone number, please be reminded to fill in your own email address and phone number instead.

Tick 'I have read and agree to the Terms & Conditions and Privacy Policy'. Click 'BOOK NOW' to complete your booking.

The booking confirmation will be sent to your email.

